
## **HIGHLIGHTER PENDANT**








## 2612 LED -

The customizable Highlighter high performance pendant is a solution to a variety of challenging lighting applications. This unit features a one-piece frosted acrylic outer shell, with a variety of decorative film and pattern options which are bonded to the inner side of the drum. The unit is offered in multiple sizes ranging from 24 inches to 48 inches and can be easily cleaned given its protective acrylic outer shell construction. Consider this a vibrant choice to liven up lobbies, schools, medical facilities, libraries, club houses, conference rooms and more. Refer to the 2362 for a surface mount version of this product.

## **FINISHES**





# HIGHLIGHTER PENDANT

## STANDARD SPECIFICATIONS

#### **DIFFUSER**

The UV stabilized designer drum is offered in a variety of vibrant colors and patterns which are bonded to the inner side of the frosted acrylic drum. The base (bottom) of the drum is constructed with high transmission white acrylic. Chrome trim at the top and bottom of the sidewall. The shade can be wiped clean with a damp cloth. See accessories section for Top Cover Set.

### HOUSING

Formed, cold rolled steel design, finished in a high reflectance powder coat white.

## **LED PERFORMANCE - 3500K STANDARD**

120-277V - 3500K, L80 rating - 60,000 hrs - L70 rating (projected) - 100,000 hrs Amperage rated @ 110V input

Operating ambient temperature: -20°C / -4°F - 40°C / 104°F

Delivered 3500K lumens noted. Consult Brownlee.com for performance of all CCTs. 24 Size: R34 - 34W nominal, .28 A input - 4569 lm. Dimmable (0-10V). 82 CRI standard. 24 Size: R49 - 49W nominal, .41 A input - 6071 lm. Dimmable (0-10V). 82 CRI standard. 36 Size: C49 - 45W nominal, .40 A input - 5878 lm. Dimmable (0-10V). 82 CRI standard. 36/48 Size: H63 - 63W nominal, .53 A input - 7429 lm. Dimmable (0-10V). 90+ CRI standard. \*Testing performed on White Acrylic shade option. Darker shade options decrease lumen output.

#### **MOUNTING**

Directly to j-box (by others). Mounting hardware included.

#### WARRANTY

5 year limited warranty on this LED product. Consult factory for details.

Diffuser Insert Options (bonded to inner side of frosted acrylic drum)















NT finish, WHA diffuser, CC1 suspension

PROJECT:	
MODEL #:	
FIXTURE TYPE:	

#### SUSPENSION SYSTEM

The 2612 Series is available in multiple colors and four suspension methods:

**CC1** – **Cord & Single Cable:** Both the power cord and aircraft cable can be trimmed in the field. See optional ordering code CE1 and CE2 for extended 10' and 20' drops. Recommended for pendants up to 36"Ø only.

**CC3** – **Cord & Three Cable:** Both the power cord and aircraft cables can be trimmed in the field. See optional ordering code CE1 and CE2 for extended 10' and 20' drops.

**SCM – Stem & Cable Mount:** Steel stem in your choice of finish with three aircraft cables. The standard overall height (OAH) can be extended with additional stem sections in 1' and 2' intervals - see accessories section.

**SSM** – **Single Stem Mount:** Traditional pendant style. Steel stem in your choice of finish. The standard overall height (OAH) can be extended with additional stem sections in 1' and 2' intervals - see accessories section. Recommended for pendants up to 36"Ø only.



WH finish, WHA diffuser, SCM suspension

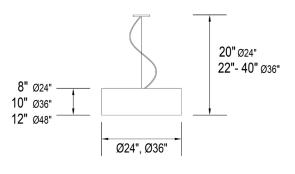


NT finish, BMB diffuser, SSM suspension

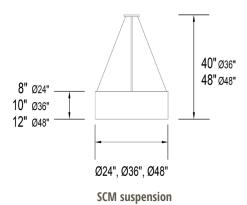


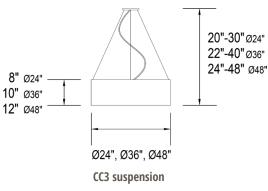
NT finish, BLU diffuser, CC3 suspension

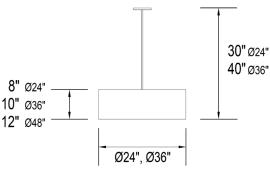




CC1 suspension







SSM suspension

















## ORDERING INFORMATION

2612 Model 8. (if required)

2. SIZE

24 24" dia. 36

48

36" dia. 48" dia.

3. **FINISH** 

**STANDARD** 

CC1 & CC3 BL Black Nickel Tone NT

WH White

SCM & SSM BL Black ΒZ Bronze **GM** Gun Metal MB Metallic Bronze MG Metallic Gold NT Nickel Tone PL Platinum

> White **ANTIMICROBIAL**

Available in a select number of finishes. Refer to the Options section of this sheet for details ("AMF").

4. WATTAGE

24 SI7F R34 34W R Series LED

**R49** 49W R Series LED

36 SIZE

C49 45W C Series LED 63W H Series LED **H63** 

48 SIZE

**H63** 63W H Series LED

\*Contact factory for higher lumen packages.

**DIFFUSER** 5.

WHA White Acrylic **BLU** Blue **BMB** Bamboo LMG Lime Green

LRD Light Red **ORN** Orange

Custom colors available - typical MOQ 10-15 units. Contact factory.

**SUSPENSION** 

Cord & Single Cable (24, & 36 size only)

Cord & Three Cable SCM Stem & Cable Mount

**SSM** Single Stem Mount (24, & 36 size only)

#### 7. **COLOR TEMPERATURE**

35K 3500K standard color temperature 27K

2700K color temperature (All except H63)

30K 3000K color temperature

40K 4000K color temperature

#### **AVAILABLE OPTIONS** 8.

90R<sup>0</sup> 90 CRI (R-Series Wattages: 30K & 35K only)

(C-Series Wattages: 30K only)

**AMF** Antimicrobial Finish (BL, NT, WH only)

(See AMF note)

BAC1 **Buy American Compliant** 

3' - 10' Cord/Cable Extension CE1

(CC1 & CC3 only) CE<sub>2</sub>

10' - 20' Cord/Cable Extension (CC1 & CC3 only)

DTR<sup>4</sup> Triac (Line Voltage) Dimming (120V)

ES<sup>6</sup> ENERGY STAR® (Not available in 90 CRI)

FCL7 French Canadian Labels

T249 Title 24 JA8 Compliant (R-Series Wattages: 30K & 35K only) (C-Series Wattages: 30K only) (Unavailable in H63)

AMF Note: Antimicrobial powder coat is applied to the exposed metal fixture parts and can inhibit the growth of mildew and spoilage causing microbes on the finish. Does not apply to diffuser.

## **ACCESSORIES** (field installed - order separately)

WH

390001xx SCM Extension Kit: includes (1) 1' stem and (2) 2' stems. 5' combined max. Specify finish (xx) 390002xx SSM Extension Kit: includes (1) 1' stem and (2) 2' stems. 5' combined max. Specify finish (xx)

320029WHA Top Cover Set: 24 size, White Acrylic 320031WHA Top Cover Set: 36 size, White Acrylic 320033WHA Top Cover Set: 48 size, White Acrylic

Universal Footnotes (only applies if option is listed on spec sheet): (0) 90R - 90 CRI output-loss multiplier: 0.85 (estimate). Cannot be combined with ES. 1) BAC - cannot be combined with FCL. (2) BBI/BBS/BBC - cannot be combined with ECW or EXT. (3) BLD - includes integral microwave motion sensor (do not combine with OCC option). Cannot be combined with DTR. (4) DTR - cannot be combined with BLD. (5) ECW - cannot be combined with BB, BBC, or DTR. (6) ES - cannot be combined with 90R or T24. (7) FCL - cannot be combined with BAC. (8) OCC - integral microwave motion sensor (ON/OFF). (9) T24 - includes JA8 labeling and 90 CRI LEDs (do not combine with 90R option). Cannot be combined with ES.

(10) PCH/PC4 - cannot be combined with BLD or OCC. Add'l Notes: \*BBI/BBC - BBI minimum operating temp: 10C/50F unless otherwise stated. BBC minimum operating temp: 20C/4F, \*\*BLD - integral microwave motion sensor with step-dim control. 1: Motion is detected, illuminate to 100%.

2: Motion no longer detected, dim to set level. 3: Remain in continuous dimmed state or turn of after set period. Configurable via onboard dip switches. Specifications and dimensions subject to change without notice.

